# PRODUCT CATALOGUE



**HIROSE (Singapore) Pte Ltd** 

# ROAD DECK PANELS

# METRODECK (Nippon Steel Corporation)

## \*Shape and Type

Each METRODECK consists of five checkered wide flange beams with anti-skid patterns hot rolled on the flange surfaces.

These beams are cut into specified lengths, welded together and reinforced with plates as required.

All METRODECKs are rectangular in shape.

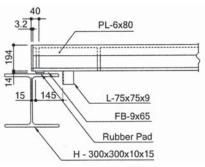
Width x Length x Thickness (mm)	Area (m²)	Weight (kg / Sheet)	
1,000 x 2,000 x 208	2.00	368	

### \*Method of Installation

METRODECKs of this type can be installed by simply setting them on support beams without any fixing operations.

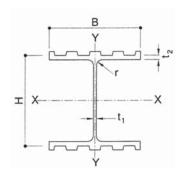
Angle is welded to both ends on the bottom side of each METRODECK as a stopper to prevent horizontal movement.

Self - Seating Type

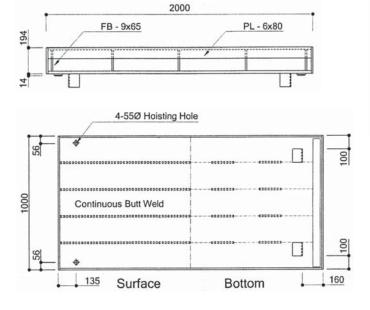


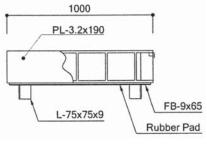
H (mm)	B (mm)	t <sub>1</sub> (mm)	t₂ (mm)	r (mm)	A (mm)	W (kg / mm)	
190	197	5	7	13	39.94	32.6	

### Rugged Grid - Patterns Section Properties



lx	ly	ix	iy	zx	zy
(cm <sup>4</sup> )	(cm4)	(cm4)	(cm4)	(cm³)	(cm³)
3,030	977	8.71	4.95	312	







#### **OFFICE**

200 Cantonment Road #06-06/07 Southpoint Singapore 089763 Tel: 6225 8655 / 6225 0401 Fax: 6222 3008 / 6225 1076 web: www.hirose-singapore.com

### Street 2 yard

No.5 Sungei Kadut Street 2 Singapore 729227

Tel: 6365 2997 Fax: 6365 1124

#### Street 4 yard

No.16 Sungei Kadut Street 4 Singapore 729044

Tel: 6367 1843 Fax: 6347 1849